


AirFlow HVLS Fans Swift VI Direct Drive Series 10' to 24' Diameter



Low on Cost, High on Performance

- Operates for less than a dollar a day
- Optimizes energy performance wherever installed
- Lowers perceived temperatures by up to 15°F
- Increase efficiency and lower run times of existing HVAC systems
- Increases employee comfort and productivity
- Compatible with Blue Giant AutoPilot multi-fan controller for added functionality

Applications

- Warehouses
- Manufacturing facilities
- Auto dealerships
- Agriculture
- Retail facilities
- Gyms
- Places of worship

Six-Blade Premium Design, Superior Performance

- Available blade sizes of 10' to 24'
- Largest and most innovative airfoil design in the industry moves more air with less energy
- Used for destratification in the winter and cooling in the summer; keeping employees comfortable and productive year round
- Superior airflow distribution minimizes temperature differential from the ceiling to the floor
- · A cost-effective alternative to air conditioning
- · Reduces condensation, corrosion and mold
- Silent operation



Specifications

Custom-Engineered Airfoils

6 STOL-inspired extruded aluminum airfoils with wing tips, contoured for maximum air movement and redirect outward airflow into downward airflow.

Motor

Direct drive system allows this fan to operate incredibly quiet. Totally enclosed direct drive, IP65 rated ECM motor (230/1/60; 230/3/60; 460/3/60).

VFD

Onboard VFD is factory assembled and programmed for minimum start/stop torque loads.

Construction


Mounting components are 1/4" powder-coated steel and anodized aluminum, protected from the elements. Safety brackets are stainless steel.

Warranty

3 year: Motor; 1 Year Electronics; Lifetime: Airfoil and Hub.

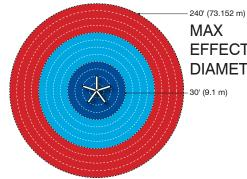
Controls

Options include single fan, multiple fan, digital, and building integration.



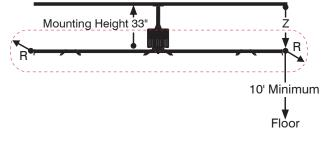
Swift VI

BLUE GIANT SERIES	AIRFOIL		MOTOR					MAX EFFECT DIA. ft.		INSTALLED	DIAMETER		DROP HEIGHT		MODEL
	NUMBER OF	FINISH	DRIVE TYPE	TYPE	RATING	HP	RPM	COOLING	HEATING	WEIGHT Ib			R		
Swift VI	6	Anodized	Direct Drive	ECM	IP65	1.35	97	50	100	295	10 Ft.	3.0 m	18"	38"	BGS6-1030
							88	60	120	305	12 Ft.	3.6 m	22"	38"	BGS6-1236
							75	70	140	315	14 Ft.	4.3 m	26"	38"	BGS6-1443
							64	80	160	325	16 Ft.	4.9 m	30"	40"	BGS6-1649
							55	90	180	335	18 Ft.	5.5 m	33"	43"	BGS6-1855
							50	100	200	345	20 Ft.	6.1 m	36"	45"	BGS6-2061
							33	120	240	355	24 Ft.	7.3 m	44"	49"	BGS6-2473



EFFECT DIAMETER 30' (9.1 m)

Safety Clearances & Drop Height





Corporate 410 Admiral Blvd Mississauga, ON, Canada L5T 2N6 t 905.457.3900 f 905.457.2313

USA 6350 Burnt Poplar Road Greensboro, NC 27409

www.bluegiant.com

Blue Giant offers a full line of dock levelers, dock safety equipment, seals and shelters, accessories, ergonomic and scissor lift equipment and industrial trucks. Concurrent with our continuing product improvement program, specifications are subject to change without notice. Please contact Blue Giant for latest information. Some features illustrated may be optional in certain market areas.